

FREFACE

# PERFECTED PRESENCE



Step into a world where every curve and line transcends the ordinary to unveil the unparalleled.

Introducing Preface – an automotive masterpiece meticulously crafted to embody perfection at every turn.

With an unwavering commitment to excellence, Preface emerges from a relentless pursuit of precision, where the fusion of design, technology, and power redefines the very essence of comfort and innovation. From its engineering marvels to its aesthetic beauty, Preface stands as a testament to what it means to set new benchmarks in the segment. Driving it doesn't just set you on a path of discovery; it ensures you stand out as a beacon of distinction and elegance.

aballa ba

Perfection isn't just an aspiration for the Preface; it's the very foundation upon which it has been built, ensuring that your presence isn't just noticed, but remembered.

REDEFINING THE SEGMENT IN A BOLD NEW DIRECTION PREFACE

00

### PIONEERING PERFECTION IN EVERY DIMENSION

#### POWER

Drive-E 2.0TD engine Best and only one in its class (Ward's top 10 engines)

7-speed DCT transmission World's top 10

**215hp max. power** Strongest in its class **325Nm max. torque** Highest in its class

6.9s acceleration (0-100km/h) Fastest in its class

**98% transmission efficiency** Highest in its class

#### SAFETY

**L2 ADAS intelligent driving assistance system** Class leading in its segment

Front 2/rear 4 parking radars Largest number in its class

**72.98% proportion of high strength steel** Highest in its class **35.9m/100 km braking range** Shortest in its class

540° panoramic image and transparent chassis Unique in its class

**CN95 cabin air filter** Unique in its class

#### COMFORT

**4825mm car body** Biggest in its class

2800mm wheelbase Longest in its class

1880mm width Widest in its class **70mm rear floor height** Lowest in its class

**948mm rear head space** Largest in its class

**1132mm trunk depth** Industry-leading in its segment

#### TECHNOLOGY

Qualcomm Snapdragon 8155 chip Best in its class

**13.2" HD infotainment screen** Biggest in its class

**4 USB ports (Type-C×3/-A×1)** Largest number in its class Harman<sup>™</sup> Infinity deluxe headrest audio system Unique in its class

**10.2" LCD instrument cluster** Cleanest in its class

### PERFORMANCE MEETS SOPHISTICATION

Crafted for those who seek the extraordinary, every element of this car is a testament to the relentless pursuit of perfection, where every detail is curated with precision and passion.

From its heart-pounding performance to its breathtaking aesthetics, Preface is designed not just to meet but to exceed the desires of the discerning driver.

## COMMAND THE ROAD WITH UNPARALLELED STABILITY AND SPACE

Largest car size, widest car body, longest wheelbase





Masterpiece of aerodynamic engineering Biggest-in-class 1618mm front and rear tread



A visage of bold sophistication A majestic bold grille with exquisite details



Merging safety with elegance Class-leading full LED run-through taillight



Enhanced performance with distinctive aesthetic Quad exhaust pipes

#### FLAWLESS AND EXQUISITE INTERIORS

Step inside Preface and discover an interior that speaks volumes of sophistication and meticulous craftsmanship.

Every touchpoint within its cabin has been perfected to a tee, blending comfort with functionality in a space designed to transcend expectations.



Immerse yourself in an oasis of luxury Biggest-in-class 4825mm car body



Engage with clarity 13.2" largest-in-class 2K high-res infotainment display



Effortless ignition and modern practicality Column shifter



Experience the symphony of the road Harman<sup>™</sup> infinity deluxe headrest audio system





Unparalleled adjustment and support 6-way power driver seat with 4 way lumbar support



Bask in the expanse of the sky Class-leading 0.5m<sup>2</sup> panoramic sunroof



Breathe in purity CN95 cabin air filter

Convenience within reach Power windows



Functionality at your fingertips Convenient and intuitive user interface



Comfort in every climate Front row ventilation

#### ENGINEERING EXCELLENCE PERFECTED

Venture beneath the surface of Preface to uncover the heart and frame that propel this marvel of automotive engineering.

Built with a visionary approach to performance and durability, every aspect of its chassis and engine is a testament to the ethos of perfected presence, redefining the segment with groundbreaking innovation.



#### Feel the pulse of the road with power

- Drive-E 2.0TD engine (Ward's top 10 engines) + 7-speed DCT transmission
- Strongest engine in its class (215hp max. power)
- Fastest in its class (0-100 km/h in 6.9s)
- Highest-in-class 325Nm max. torque



#### World-class Compact Modular Architecture (CMA) platform

- Four genes: safety, performance, quality and intelligence
- Class-leading torsional rigidity of 29,000 Nm/deg
- Shortest braking distance in its class at (35.9m for a speed of 100km/h)
- Epitome of handling and driving manipulation



**Built with the resilience to protect** Highest-in-class proportion of high strength steel - 72.98%



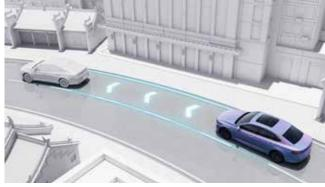
#### CRAFTING PERFECTION IN SAFETY AND INNOVATION

In an era where technology and safety converge to redefine the driving experience, we introduce perfected advancements that not only enhance the journey but also ensure unparalleled protection for every passenger.

Preface is equipped with cutting-edge features that blend seamlessly with its luxurious design, embodying a cocoon of safety without compromising on performance.

Intuitive assistance to elevate your drive

Class-leading L2 ADAS Intelligent Driver Assistance System



Full speed adaptive cruise



540° transparent chassis




Automatic emergency braking


#### Navigate with confidence



Largest number-in-class front 2/rear 4 parking radars



Lane departure warning



Lane keeping assist





#### METICULOUS CRAFTSMANSHIP

Dive into the heart of Preface, where every detail harmonises to create an environment that is as visually stunning as it is comfortable.

The fusion of exquisite interiors, thoughtful colour selection, and unparalleled dimensions of creates a vehicle that doesn't just occupy space but commands it, making every journey a testament to the relentless pursuit of perfection.

#### BODY COLOURS



Night Black



Ebony Green



Platinum White

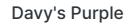


Cadet Grey



**Gunmetal Grey** 





#### DIMENSIONS

Five largest parameters in its class Length. Width. Wheelbase. Tread. Aspect Ratio.



Height: **1469 MM** 


Width: **1880 MM** Tread: 1618 MM



Wheelbase: 2800 MM


Length: 4825 MM







Elegant camel brown coloured interiors Perforated PVC leather seating surface



FICATIONS	GL	GF
ONS		
× Width × Height (mm)	4,825 × 1,880 × 1,469	
vase (mm)	2800	
IICAL		
Туре	2.0L Turbo Charged, 4-Cylinde	er
ission Type	7DCT	<u> </u>
wer (kW/rpm)	160/5,500	
rque (N•m/rpm)	325/1,800-4,500	
m/h Acceleration Time (s)	6.9	
ık Capacity (L)	50	
R		
tic On/Off LED Headlights with Follow-me Home Lighting	•	٠
ar-absorbing Windows	•	•
nic Power Sunroof with Power Sunshade	•	٠
Power-folding Mirrors	-	٠
ree Trunk Liftgate Open	•	٠
ed Braking Calipers	-	٠
naust Pipes on Two Sides	•	٠
R18 All-season Tires	-	٠
ed PVC Leather Seating Surface	•	٠
ower Adjustable Driver Seat	•	٠
at with 4-way Power Adjustable Lumbar Control	-	٠
ower Front-passenger Seat	-	٠
ed Front Seats	-	٠
D+BA+TCS+HAC	•	٠
virbags for Driver and Front Passenger	•	٠
unted Side Airbags for Driver and Front Passenger	•	٠
lirbags	-	٠
king Sensors	•	٠
rking Sensors	•	٠
Surround Vision with Transparent Chassis Minitoring	•	•
viver Assistant System	_	•
ed Range Adaptive Cruise Control (FSRA)	-	•
ic Emergency Braking (AEB)	_	•
parture Warning (LDW)	_	•
eping Assist (LKA)	-	•
icy Lane Keeping Assist (ELKA)	_	•
Assist (HWA)	_	•
nt High Beam Control (IHBC)		•
MENT		
strument Cluster-LCD Display	•	•
er Audio System	•	_
N™ Infinity 12-Speaker Luxury Audio System (including 2 Headrest Speakers)	-	•
) Touch-screen Display	•	•
nm™ Snapdragon 8155 Chip	•	٠





